# **Experience in Advocating FSM**





#### A. ADB's Water Operational Plan (2011-2020)





Expanded wastewater management and reuse including sanitation

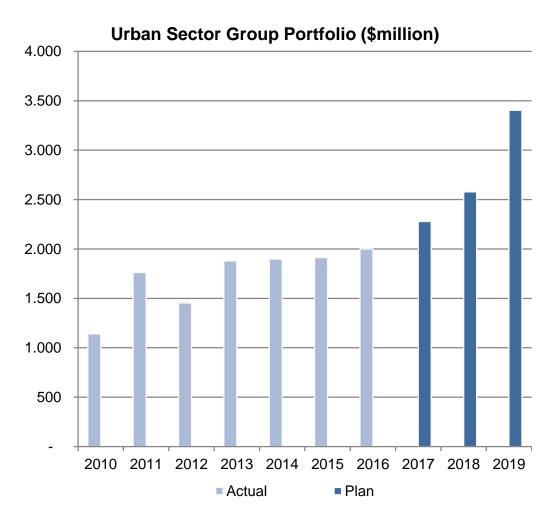
Expanded knowledge and capacity development that uses technology and innovation more directly

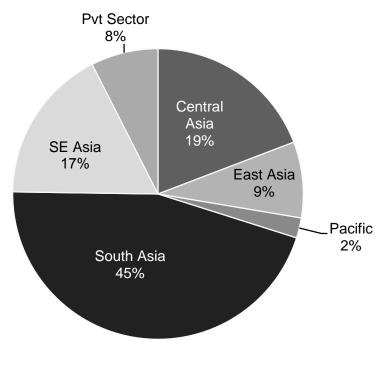
Enhance partnerships with private sector

Target: Increase the share of sanitation from ADB's total water and sanitation investments from 14% in 2011 to 25% by 20

#### **B. 2016 Operations Achievement**





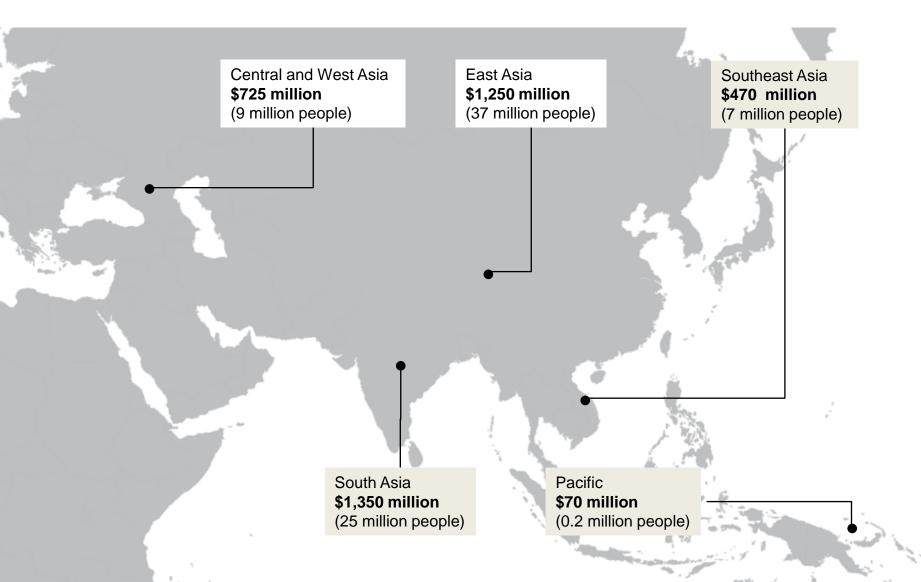


#### 2016 Achievement

- \$2.00 billion = Total Lending (18 loans)
- \$0.15 billion = Private Sector
- \$0.28 billion = Climate Financing

#### C. ADB's Sanitation Portfolio (2006 to date)

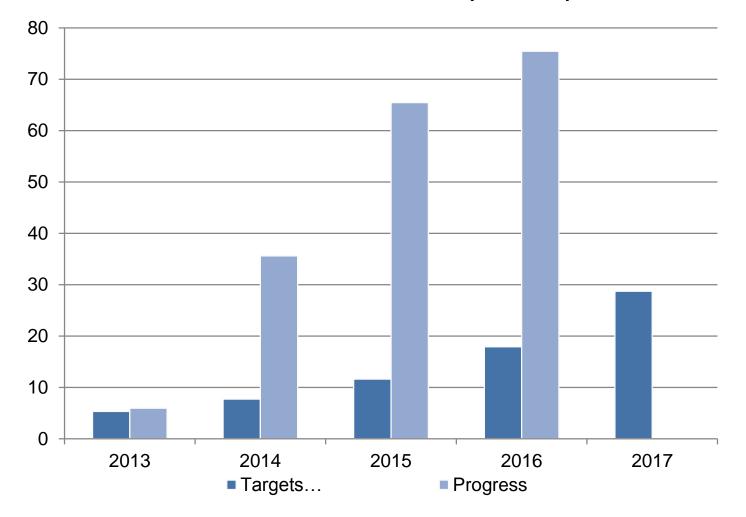




D. Catalyzing ADB's investment in sanitation



#### **Sanitation Investments (\$million)**



## E. Leveraging more for better results



	<b>BMGF Grant</b> (in million \$)	ADB Investment (in million \$)	Expected Grant Beneficiaries (number of people)
Bangladesh	2.2	172.0	255,000
Nepal	1.3	60.0	740,000
India	2.0	500.0	1,920,000
Mongolia	1.0	19.0	94,000
Cambodia	1.5	15.0	240,000

#### F. Building capacity for better services





#### G. Partnering for wider reach





8

#### H. Thinking outside the box through pilots



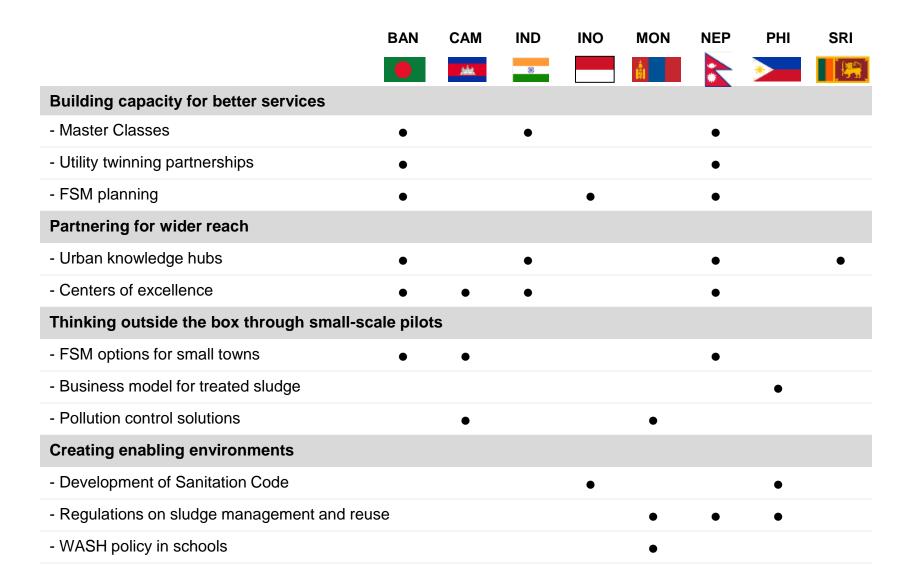


#### I. Creating the enabling environment





#### J. Summarizing Complementary Soft Interventions

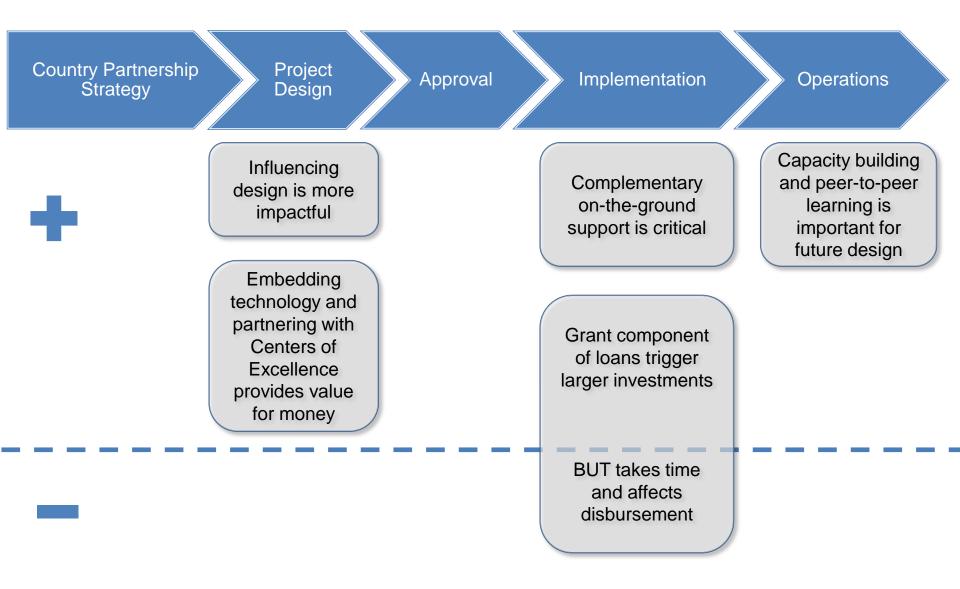


ADB

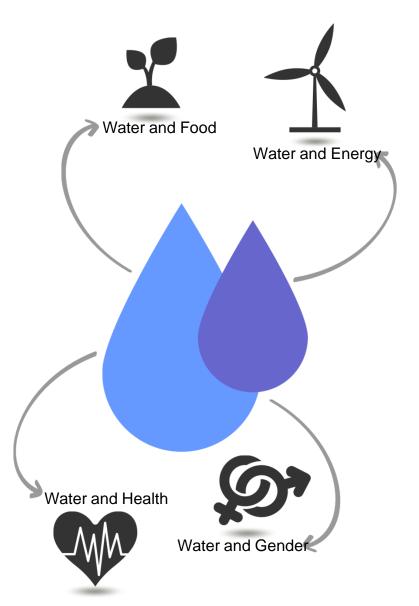
12

ADB

#### K. What we have learnt



## L. Synergizing with other sectors









Thank You water@adb.org