

On behalf of:





of the Federal Republic of Germany

Improving Urban Water Services in Chiang Mai, Thailand using ECAM and SFDs

SFD Exchange Meeting – Friday, 26 August 2016, 14:00 – 18:00

Astrid Michels, PhD



WATER AND WASTEWATER COMPANIES FOR CLIMATE MITIGATION (WACCLIM)



Joint Initiative between the Deutsche Gesellschaft für Internationale Zusammenarbeit (GIZ) and the International Water Association (IWA)

On behalf of German Federal Ministry for the Environment, Nature Conservation, Building and Nuclear Safety (BMUB) as part of the International Climate Initiative (ICI)

Global project Partner countries: Mexico, Peru, Thailand and Jordan (new)

Overall Objective (Outcome) Reduction of emissions through GHG-reducing technologies in water and wastewater companies

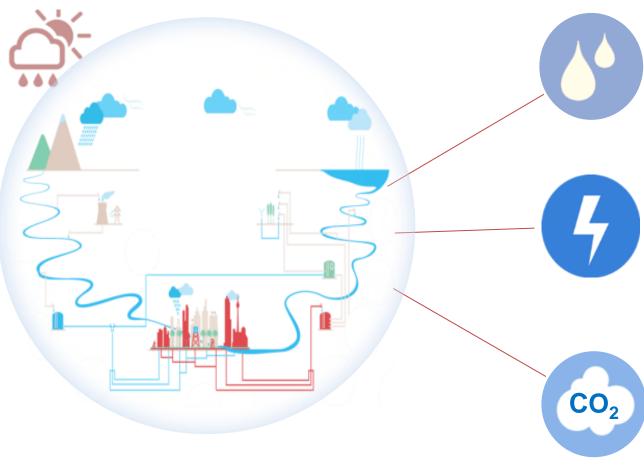
Duration 2014 –2019 (5 years)

Budget 6,5 Million EURO for all countries for advisory services

WATER SECTOR IS VERY ENERGY INTENSIVE AND HIGHLY SENSITIVE TO CLIMATE CHANGE







Increasing water demand

- availability ↓40 %,
- demand ↑ 40%

Energy intensive

- < 15 % of national energy use
- ≤ 40 % of municipal energy

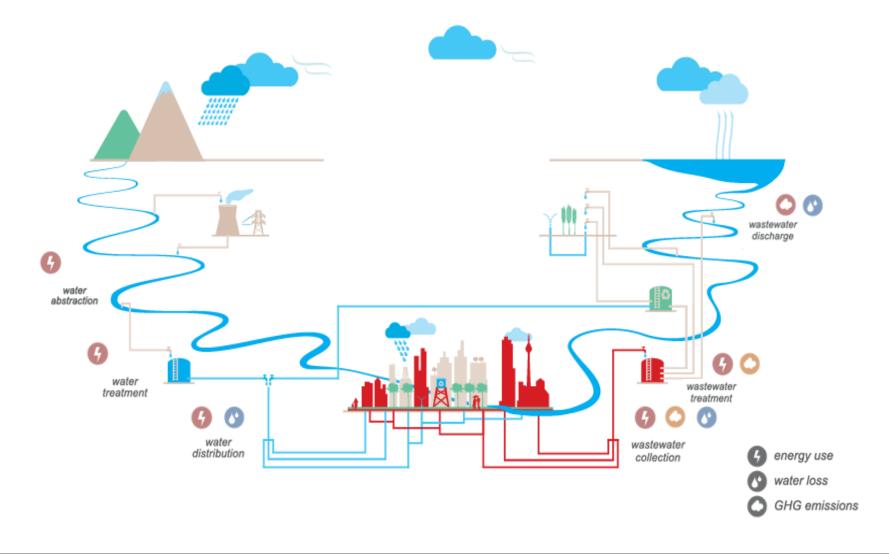
GHG intensive

≈ 3 GtCO2e globally

INTEGRATED APPROACH TO REDUCING THE ENERGY AND CARBON FOOTPRINT 9 OF UTILITIES

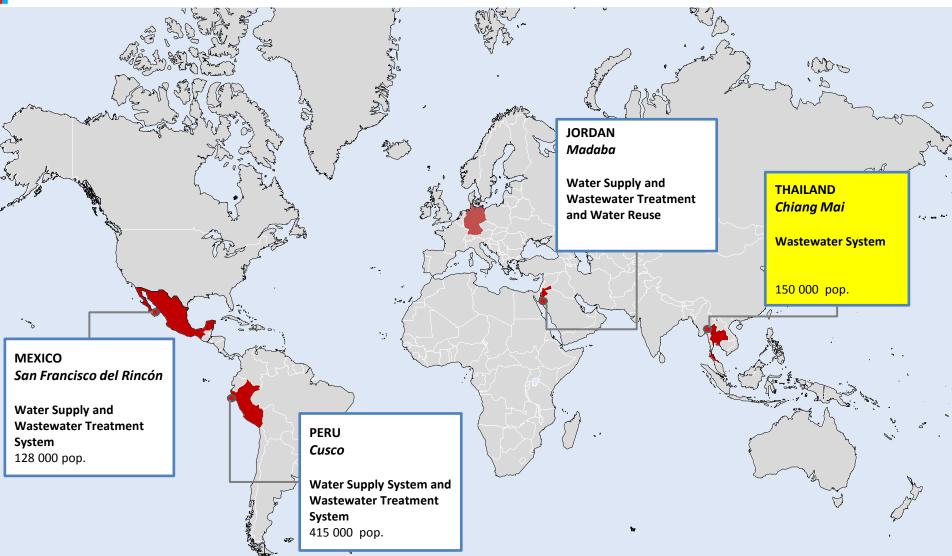






PILOT UTILITIES





WATER SECTOR IN THAILAND



- Climate Change and Water
 - Water scarcity, water deterioration, extreme events
 - severe impacts on humans, society and environment
- Water and Energy: > 40 % of total operational cost
- Chiang Mai:
 - 150,000 inhabitants
 - Tourist destination 5 Mio/a
- Promotion: "Chiang Mai World Green City"





KEY FACTS CHIANG MAI WWTP



- Septic tank
- Aerated lagoon with 9 pumping stations (PS)
- Low influent flow (8,000 10,000 m³/d) and < 10 % capacity (55,000m³/d)
- Very low organic load (BOD) due to onsite pretreatment

Main focus of WMA:

Energy efficiency and reduction of carbon footprint

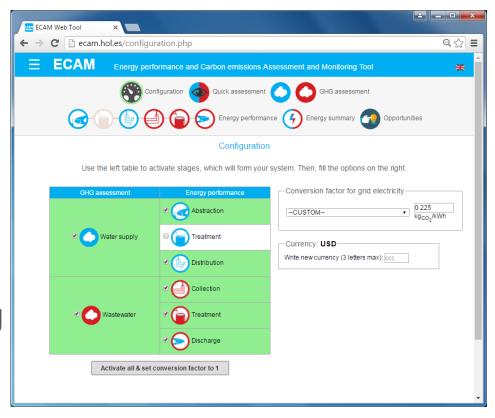




Energy Performance and Carbon Assessment and Monitoring Tool – ECAM Tool



- Objective: GHG emission and cost reduction
 - Performance assessment
 - Optimization
 - Progress monitoring
 - User-friendly

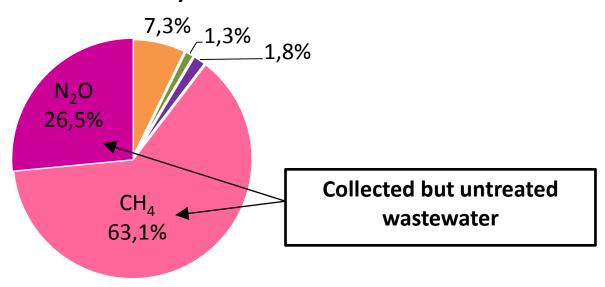


Note: Service levels are assessed to provide context to performance indicators and to explain changes

CHIANG MAI: MAIN SOURCES OF GHGs



Emissions by sources




Wastewater (2,081,200)	Electricity		151,000
	Treated wastewater (65,00)	From CH ₄	27,300
		From N ₂ O	37,700
	Untreated wastewater (1,865,200)	From CH ₄	1,313,500
		From N ₂ O	551,700

KEY PRIORITIES FOR OPTIMISING CHIANG MAI WASTEWATER SYSTEM

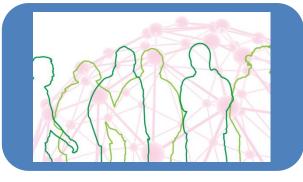




Energy efficient pumps



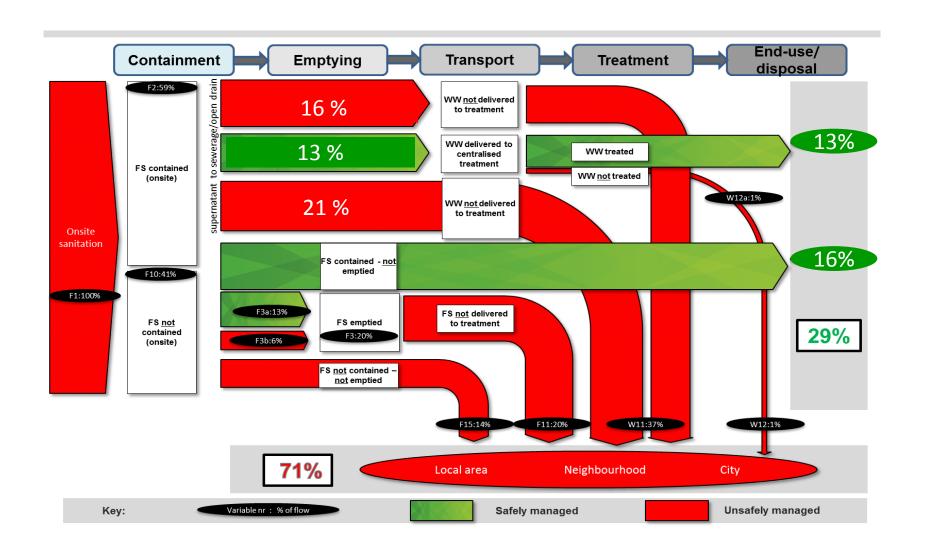
 Reduction of leakage and pipe repair, faecal sludge management



Stakeholder engagement

SFD DEVELOPMENT FOR STAKEHOLDER DIALOGE





MITIGATION REQUIRES MAJOR TECHNOLOGICAL AND INSTITUTIONAL CHANGES



Next steps

All sectors need to transform to reach the 2 °C upper target

- Stakeholder workshop in Chiang Mai
- Up-Scaling Approach with 10 + utilities
- Institutional & political framework
 - Policies, capacities & financing mechanisms for low carbon, climate resilient utilities





On behalf of:





of the Federal Republic of Germany

THANK YOU!

Astrid Michels
Division for Climate Change,
Environment and Infrastructure

http://www.iwa-network.org/WaCCliM/



WHAT ARE THE EXPECTED BENEFITS?





TH RESULS



